

April 2020

Charter 473

The STARS May Meeting Will Be Held On-Line Wednesday May 13th, at 7:00

2020 Officers

Paul Volcko, President Phil Knapp, Vice President Herb Moore, Treasurer Jeff Wolsley, Secretary Jeff LaPorte, Safety Officer <u>Directors:</u> Michael Graham Herb Moore, 2014 Phil Morgan \*2011-2013 <u>Volunteer Staff:</u> Jeff Wolsley, Propwash Editor Michael Graham, SYG Administrator/Club Historian Paul Volcko, Webmaster Position Open, Field Committee Mike O'Neill, Facebook Admin

The STARS May 2020 meeting will be held on-line May 13<sup>th</sup>, at 7:00. Paul has sent out a meeting notice that contains the website link, meeting ID, and password. If you click on the link, it should take you to the meeting.

#### The Spring We Thought Was Coming, Is Not

The beavers have departed, and the flying season is finally here!

I want to thank Mike Worth, Phil Knapp, Bill Whittaker, Ted Anderson, Toby Delaney and everyone involved the past several weeks in managing the beaver dams, finding their hut, searching the tributaries, and working toward getting rid of our beaver problem.

Pauly Ramos, a contact from our Facebook group, put us in touch with Tim Abare, a trapper who lives near the club. Tim has retired but was interested in helping us out and help he did. Two adults and one juvenile were trapped and disposed of! In the days following the final trapping the dams have not been rebuilt, so it appears the problem has been dealt with for the time being. Of course, we will monitor things in case some new beavers move in to pick up where the others were cut off.

Work on the field drainage and leveling will be able to get going in a more serious way now that the beaver problem, the most critical drainage issue, has been dealt with. Bob Rowe and Josh Weaver, in consultation with our Field Crew, will be working to define and prioritize pieces of work, which we¢ll compare to our budget for the year to see what we can accomplish. This will be presented and discussed at our May meeting.

Speaking of budget, with the ongoing COVID restrictions and the expected slow, phased reversal of the restrictions over the coming months, the club will need to modify spending plans for this year. While we hope to be able to conduct our weekly special interest nights and events in the normal way at some point, including food sales, we have no idea when that will be. We also don¢t know how lingering concerns about COVID might impact attendance and participation at these events.

Because of this uncertainty, we have to assume that non-dues income will be significantly reduced compared to prior years. While we@re in good financial shape to make it through this, we will have to limit expenses in order to maintain the field and equipment, pay the bills, have cash on hand for our taxes and insurance at the end of the year, and have some cushion leading into next year.

If you have ideas on how we can address this possible dramatic change in club income during this flying season, so we can afford to do the field improvements we had planned, please reach out to me or another officer. You@re also encouraged to attend the next meeting to share your ideas with everyone.

Our next meeting, May 13 at 7PM, will be conducted online via Zoom, once again. The invite link for this will be provided in a separate email to the membership. Thanks to everyone that participated in our inaugural online meeting in April. It went well, despite the abrupt end (only needed 10 more seconds!)

Between now and then, be looking for some nice days to take advantage of to fly at the field!

Paul Volcko president@amadistrictiistars.org / 315-708-2009

#### Secretary's Report: Jeff Wolsley

The April STARS regular meeting was conducted online. The meeting was called to order at 7:05 by President Paul Volcko. There were 13 Open members, 4 Associate members, 0 Youth members, and 0 Guest in attendance.

#### Secretary's Report:

The Secretaryøs Report from the March meeting was accepted as published in the March Propwash. Motion to accept by Herb Moore and 2<sup>nd</sup> by Mike Graham. Carried.

#### Treasurer's Report: Herb Moore

If you have not renewed your membership yet, please contact Herb to declare your membership intentions. Motion to accept the Treasury Report by Phil Morgan and  $2^{nd}$  by Mike Graham. Carried.

#### **Correspondence**:

Paul reported the club charter has been renewed by the AMA. The nuisance permit was received to go after the beaver.

#### Committee Reports:

#### Field Committee: Bob Rowe

Beaver trapping underway. Mike Worth showed the beaver lodge to the trapper.

The laser level is in use to check and layout the drainage ditches and the field pitch. Paul will check with Bill Whittaker on the gang mower. Grass cutting will be starting soon.

The Committee is still looking for someone to head up the group. Please volunteer.

There is a clip board in the shed for sign up. There is training available for using the field equipment.

#### Safety Report: Jeff LaPorte

Please review the club rules and the AMA safety code. The complete AMA safety handbook is available herehttp://www.modelaircraft.org/files/100.pdf

#### AMA Report: Phil Morgan

The AMA has refunded the money for the scheduled events up to May 1<sup>st</sup>. Clubs will not need to pay to have their events relisted. The AMA is promoting their podcasts. The podcasts were launched in September 2019. These are more in depth than the magazine allows in print. The podcasts are online at https://www.modelaircraft.org/podcast. There are several different entries available.

#### AMA Remote ID Campaign:

While the write in campaign is over, the AMA still needs us to be vigilant. They are asking us to continue to keep the pressure on our representatives. If you dond know who your representative is, or how to contact themhttps://whoismyrepresentative.com/

Put in your zip code and it will tell you who your representatives are and their contact information.

#### If you are interested in viewing any of the commentshttps://www.regulations.gov/docketBrowser?rpp=25&s o=DESC&sb=commentDueDate&po=0&dct=PS&D=F AA-2019-1100

The STARS website- http://www.amadistrictiistars.org/

The STARS Facebook pagehttps://www.facebook.com/groups/amastars/

The AMA registration label is available here: https://shop.modelaircraft.org/product/airplane-id-label-10pk/398?cp=true&sbp=false

This is a 10pk of labels for 3.99.

#### Flight School: Bob Rowe / Paul Volcko

The flight school dates will be discussed at the next meeting.

Fixed Wing- **Tentative** May 07 is the pre-flight check at the STARS field. Flight School starts May 14. Herb has the loaner plane set up and ready to go. Heli School ó **Tentative** starts May 5.

#### STARS Web Site: Paul Volcko

The address is http://www.amadistrictiistars.org

Please view the field cam at:

http://www.amadistrictiistars.org/cameras.php This is an infrared cam so you can see some activity at night.

#### Old Business:

#### Big Bird Giant Scale: Phil Knapp

Phil and Mike Amie will be hosting the Big Bird nights. Wednesday is the designated night again for 2020. **Tentative** start date is May 6.

#### Control Line: Mike OøNeill

No report. Vintage and classic control line kits on Mikeøs website under the STORE tabhttps://www.flyboyzblog.com

#### Facebook:

STARS have a Facebook page. There are 118 members currently. <u>Mike O'Neill</u> is the administrator.

#### New Business:

#### New Members:

No new members.

#### Club Hat Order:

Bob Rowe mentioned that anyone interested in a new STARS Club Hat can pick one up at Papa@ Sports (315-455-7272), 1926 Park Street (at Park and Hiawatha). Bob says they have the STARS club logo in their inventory. They have many different styles of hats. Just ask for the STARS logo on it.

#### STARS Meetings at Waltøs:

Due to the COVID response restrictions that have been placed on area businesses, Waltøs HobbyTown will be closed for a while. We also have to remain separated by no less that 6 feet. Therefore, the STARS meetings will continue online with the Zoom format.

#### Adjournment:

The April 2020 regular monthly meeting of the STARS was adjourned at 7:35.

#### Secretary, Jeff Wolsley

#### NOTICE EVENT DATES MAY CHANGE OR CANCELLED OUTRIGHT.

#### Calendar of Events for April and beyond:

Editor's Note- All dates are subject to cancellation or postponement due to the COVID-19 response. Please check with the event sponsor for actual date and time. These dates are accurate at the time the Propwash was published.

May 5- STARS Heli Night begins *Tentative Date*May 7- STARS Pre-flight check out for Fixed Wing Flight School *Tentative Date*May 14- Fixed Wing Flight School begins *Tentative Date*June 6-7- <u>Canandaigua Sky Chiefs</u> pattern Contest

Click here→ AMA DII Additional events

June 26-27- Warbirds Over Chenango Bridge
July 11- STARS HeliJam Rain date is July 12
August 7-9 ó Festival of Giants
August 15 ó NEW DATE STARS Airshow Aug. 16 rain date
Sept. 12- STARS Quad FPV racing
Oct. 3- Ringmaster Fly-a-thon

**STARS Flight Schools**- Now it's too late to join a flight school! 2019 Flight Schools have come to an end. See you at the 2020 Flight Schools.

Fixed Wing Flight School – Preflight workshop/inspection Tentative May 7 Classes start tentative May 14 and run thru September 3<sup>rd</sup>.

Heli Night – Classes start April 14 and run thru October 6<sup>th</sup>. Tentative May 5

Big Bird- Big Bird night will be every Wednesday 2020. Tentative May 6

The indoor schedule for the 2019-20 season is winding up. Due to the virus situation the schedules may be revised.

<u>Camillus Indoor Aviators (CIA)</u> Indoor flying at First Baptist Church located at 1960 State Route 5 in Elbridge **NEED TO CONFIRM** Tuesday and Friday 6:00 to 9:00 and the first Saturday of each month 4:00 to 9:00 (2.4GHz only)

<u>CNY Indoor Flying Society</u> Please visit the web page for details before attending. Sacred Heart Catholic Church on Route 11, Just South of Cicero, NY. **NEED TO CONFIRM** Tuesdays and Thursdays 12:30-4:00. Saturdays 6:00-9:00.

<u>Walt's Hobbytown</u>- Indoor flying will be available at Waltøs during normal business hours. Flying ends 1/2 hour before closing time. \$5.00 landing fee. Please contact Waltøs Hobbytown for further details.

MexAir R/C Indoor flying starting NEED TO CONFIRM October 14 thru April, Friday night from 6pm-9pm at the Mexico Elementary School located in Mexico, NY. There is a \$5 charge for any adults who wish to fly. Anyone ages 19 or below fly for free!!





# **S.T.A.R.S.** Flight Training Program





## When?

2020

Every Thursday evening from 5:30 PM to Sunset Tentative May 14, 2020 through September 03, 2020

## Where?

At the S.T.A.R.S. field in Phoenix, New York 649 County Route 12, Pennellville, NY 13132 N43.23696, W76.24550

## Who?

Anyone wanting to learn to fly powered R/C model airplanes!! You do not have to be a Club member and all lessons are free. Each student must furnish his/her own plane and radio equipment and also must hold a current membership in the Academy of Model Aeronautics aircraft association in order to fly.

# **PreFlight Workshop**

Held at STARS Flying Field in Phoenix, NY Tentative May 7, 2020 at 7 PM

Interested?

Contact:

SENIOR FLIGHT INSTRUCTOR: Bob Rowe (315/474-8428)

Syracuse Thunderbirds Aero Radio Society

Phoenix, NY

Charter 473







# S.T.A.R.S. 2020 Helicopter & Multirotor Night

All skill levels welcome but must be an AMA member to fly and provide your own outdoor capable Heli or Multirotor. Build help and flight instruction available.

> Tuesday evenings - Tentative May 5- Oct. 6 5PM until Dusk

Come out and join us for fun, food and good flying

**Binghamton Aeros'** 



June 26 - 27, 2020 Chenango Bridge Airport, NY



RBIRDS



Come fly your favorite warbirds from a **full scale private airport**. Nice close cut grass runway with wide open flying area. **All size and type warbirds welcome**. Anything from military gliders to turbine jets. Current AMA or MAAC required. Current turbine waiver required for turbines. Landing Fee \$10.

RV camping sites available, no hook-ups. Early arrival on 6/25 OK after noon. Registration open at 8am. Electric flying starts at 9am, wet fuel starts at 10am. Food vendor on-site.

> Visit <u>http://binghamtonaeros.wildapricot.org/</u> or Contact CD Jason Felice <u>felicejm27@gmail.com</u> , 607-341-0829

247 Airport Rd. Chenango Bridge, NY 13901 Field GPS: <u>42.19174,-75.84131</u> AMA Sanction #9544

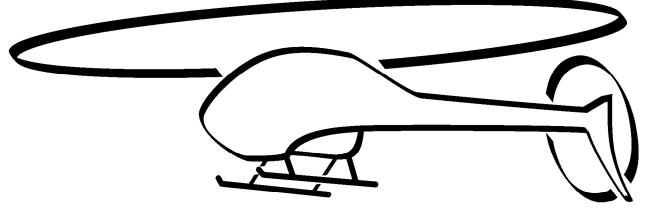


# CNY Heli-Jam

# **Saturday**, July 11, 2020

(Rain dato: Sunday, July 12, 2020)

# 9 AM to 5 PM



At the STARS Field located at north of Phoenix, NY, on County Route 12 (See map on back) Ample room for parking & overnight camping - no hookups Food and beverages available

No parking fee, landing fee or pre-registration

### **AMA Required**

Gate opens at 8 AM - Pilot's meeting at 8:50 AM

For more information, contact Paul Volcko, at 315-708-2009 or email helijam@amadistrictiistars.org

**Binghamton Aeros'** 



## August 7 - 9, 2020 Chenango Bridge Airport, NY



Fri - Sat 10am - 5pm Sun 10am - 3:30pm \$20 Landing Fee covers all 3 days



Celebrating our 35th year with <u>Three Full Days of Fun</u>. Fly from a Full Scale Grass Runway with Wide Open Flying Area. This event is open to all Giant Scale Aircraft\*. Lots of Great Pilot Prizes. Overnight Hanger Storage Available. Onsite Camping Sites (No hookups). Early arrivals on Aug 6<sup>th</sup> welcome.

#### Event in support of Broome County Dog Shelter and Willow's Wings

\* 2m Wingspan min for Monoplanes, 60" Wingspan min for Multi-wing, or at least ¼ Scale if smaller. Jets must have a combined wingspan and fuselage length of at least 130". Current AMA or MAAC Required





Visit <u>http://binghamtonaeros.wildapricot.org/</u> or Contact CD Larry Cobb <u>cobb99@nep.net</u>, 570-465-7566, or Tony Jensen <u>tjravenpilot@gmail.com</u>, 607-644-6873

247 Airport Rd. Chenango Bridge, NY 13901 Field GPS:42.191742N x -75.841305W AMA Sanction #9392



# **Jacket Order Form**



The STARS Club jacket is a blue, three season, satin finished, quilt lined jacket with the Club logo on the back and your name embroidered on the front over the left breast.

The prices: \$88.40 for S, M, L, XL; \$90.40 for 2XL; \$92.40 for 3XL

Name:

Address:

Phone:

Name desired on jacket:

Send form to: Phil Morgan 9172 Beach Road Brewerton, NY 13029

Checks payable to: Phil Morgan (Not the STARS)

### IMAA Big Bird Safety Checklist

#### Balance

Is the longitudinal center of gravity (for and aft) within the range shown on the plans? Is the model balanced laterally (side to side)?

#### Alignment

Are all the flying surfaces at the proper angle relative to each other? Are there any twists in the wing?

Do the wings and removable tailplane seat properly on the fuselage every time?

Is the engine set at the proper thrust angle as shown on the plans?

#### **Control Surfaces**

Are all control surfaces securely attached? (i.e., hinges glued, pinned). Pull on each one to test. Are the control horns secured to the model?

#### **Control Linkages**

Have all the linkages been checked to be sure they are secure? Are the clevises closed? (Keepers or fuel tubing should be fitted to ensure they stay closed)

#### **Engine / Motor Mount Security and Operation**

Are all engine mount screws tight, including mount to bulkhead if applicable?

Are the propeller bolts and/or spinner tight? If a single nut, is there a safety nut as well?

Does the throttle work without binding?

Does the throttle trim tab shut down the engine?

Has the propeller been balanced and checked for damage?

Are the propeller tips painted a contrasting color? (while not essential it makes the propeller much easier to see)

Has the engine been thoroughly test run? (engine idle and throttle up properly)

Is the fuel tank installed correctly? (i.e., carburetor at the same height as fuel tank, fuel tank clunk in proper position and moving freely, fuel lines in good condition and connected to the engine correctly)

#### **Radio Equipment**

Are the receiver and the battery securely mounted and padded with foam to protect from vibration and shock?

Are all the electrical connectors secure?

Is the receiver antenna fully extended and in good condition?

Are the batteries charged and in good condition (check under load with a volt meter if unsure)?

Are all servo securely fastened to the rails or trays?

Are servo arms firmly attached with screw in place?

Are all push rods firmly securely in servo arms (again keepers or fuel tubing should be fitted)?

Are the control throws in the correct direction with proper amount o0f deflection (as per plan)?

Rudder & tail wheel: Left stick should move the rear of the rudder and tail wheel to the left.

Nose wheel: Left stick should move the front of the nose wheel to the left

Aileron: left stick should move left aileron up and right down.

Elevator: Pulling back on the stick should move the back of the elevator up.

Canard: Pulling back on the stick (elevator) should make the front of the canard move up

Throttle: With trim set fully forward, pushing the stick forward should open throttle fully. With trim set fully backward, pulling the stick back should fully close the throttle.

Has a full range check been performed? (see below)

#### **Undercarriage (where fitted)**

Is the undercarriage firmly attached to airframe and the wheels securely retained? Does aircraft taxi in a straight line?

#### General

Is the covering tight with no visible signs of damage?

Are the retaining bolts in place and secure?

Are any hatches, cowls and canopies secure?

Are all components structurally sound?

Is your name and contact details marked on the model somewhere easily visible? (in case it so lost)

#### **Range Checking the radio**

Verify frequency is available and mark it as yours if necessary.

Turn on transmitter check the correct model is selected (if applicable) and then turn on the receiver.

Important: make sure the transmitter aerial is down fully.

Ask someone to help and walk away from the model until signs if loss of control is apparent. If electric powered ensure that the range is not worse with the motor running.

#### **Before EVERY flight:**

Check the receiver battery pack to ensure enough charge for the flight intended. Check for damage and the control throw direction of all surfaces.

#### Advertisements:



Monday/Friday: 9:00am-9:00pm – Tuesday/Wednesday/Thursday: 9:00am-6:00pm – Saturday: 10:00am-5:00pm – Sunday: 11:00am-5:00pm

Store Hours:

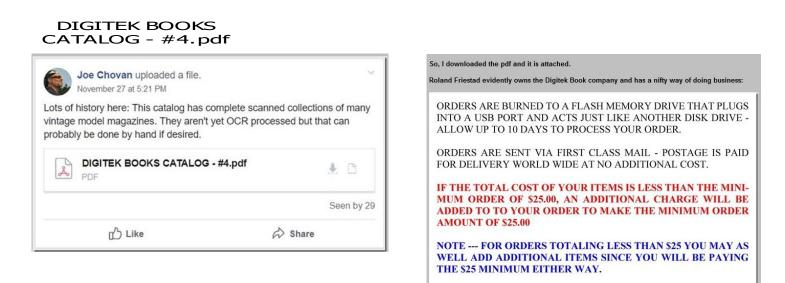
Contemporation (315) 453-2291 waltshobby.com



#### FOR SALE:

Please visit the Southern Tier RC Swap Shop. Dan Luchaco has included me in his mailing list. The current edition is sent along with the Propwash in the monthly email. All contact information is included with the ads.

Michael Graham Forwarded this- Digital Magazine Copies For Sale



If you want to list modeling items for sale, R/C services offered, or a really neat R/C web site, this would be a good spot. Free for members. Send your advertisement by e-mail to <u>iwolsley@verizon.net</u>. Please put STARS ADVERTISEMENT in the subject line.

#### <u>Links</u>-

This Mike O@Neill@s website to check out- http://www.flyboyzblog.com/

This site has articles pertaining to both full scale and model aircraft. Check it out.

Howard Blair found an interesting video from YouTube on micro flight <u>http://www.youtube.com/watch?v=fuoFA2fKjEo&feature=fvst</u>

Tom Catalino pointed out this site. An excellent site for Lipo battery infohttp://sites.google.com/site/tjinguytech/charging-how-tos/balance-connectors

Peter Seiffert sent along the following web site- www.servodatabase.com/servos/all

Mike Graham has a torque conversion chart-



#### **Arming Switch Information-**

RunRyder- How To Make A Spark Arrestor for an ESC by Lucien Miller <u>http://www.helifreak.com/archive/index.php/t-289393.html</u> look down to the post from gbidwell from 4-24-2011 0601am. That the exact article that I have from RunRyder. Note- Many of the newer ESC have a built in spark arrestor. If you still see and hear the spark, this is a good

#### The link for the AMA DII Calendar is:

http://www.amadistrictii.org

idea to save the plugs.

The link for the club yahoo users group is: http://groups.yahoo.com/grjwoup/stars\_club\_members/ (Don¢t forget to sign in)

The link for the STARS club home page at DII is

http://www.amadistrictiistars.org/

#### The link for the STARS club web cam is:

http://www.amadistrictiistars.org/scam.html

The Propwash News Letter is also available at YAHOO GROUPS. The current news letter and previous years/months are viewable and printable from there.

Please contact Mike Graham <u>tanjmg82@aol.com</u> to join the STARS Yahoo group. Send Mike an email asking to join from your preferred email account. Mike will then reply with an invite to join the group. The invitation contains the links and instructions necessary to join.



STARS Field Satellite photo

A satellite photo with the new shed is still not available



#### 1. General:

- A. License: All pilots, students, and flying guests *must* have a current membership in a nationally recognized model aircraft association in order to fly. Those pilots participating in the Park Pilot Membership Program must fly models that weigh two pounds or less and be incapable of reaching speeds greater than 60 mph. They must be electric or rubber powered, or of any similar *quiet* means of propulsion.
- B. Spectators: Only those people essential to flight operations will be permitted in the pit area; all others will remain on the spectator side of the fence.
- C. Impound: All pilots, students, and flying guests must place their transmitter(s) in the impound area immediately upon arriving at the field.
- D. Vehicles: Vehicles will not be permitted on the flying field.
- E. Crash Debris: Pilots must retrieve all pieces of their aircraft after a crash. Particularly, attention must be made to obtaining all pieces of aircraft that land in the neighboring fields under cultivation.
- F. Trash: All members will take home their own trash.
- G. Alcoholic Beverages: Members will not consume alcoholic beverages prior to, nor during, participation in any *modeling* operations.
- H. Smoking: Smoking will not be permitted in the pit area or on the flight line.
- I. Mowing: Flying on the field will not be permitted if the field is being mowed or maintenanced.

#### 2. Transmitters:

- A. Frequency Control (For non 2.4 GHz transmitters only): All members, students, and guests must make use of the field frequency control system. Each pilot will obtain the correct frequency flag (or pin) from the impound board and attach it to his/her transmitter before attempting to fly.
- B. Range Checks: Each pilot will conduct a successful radio equipment ground range check before flying a new or repaired aircraft and prior to each flying session.

#### 3. Engines:

- A. All internal combustion engines run at the field will have a silencer (except for small displacements of .09 cubic inches or less).
- B. When running an engine in the pits, keep neighboring personnel behind the prop arc.

#### 4. Flying:

- A. Boundaries: Flying over the pit area or the spectator side of the fence is prohibited, unless beyond the control of the pilot(s).
- B. Taxing: Taxing is prohibited in the pit area!

#### C. Flying:

- (1). Pilots will initiate their first turn after takeoff away from the pit and spectator areas.
- (2). Engines will not be started before 9 AM Monday through Saturday and 11 AM on Sunday (electrics may start at 10 AM), unless approved by the Event Director.
- (3). No more than three aircraft will be permitted in the air at one time.
- (4). All flying will be conducted from the designated flight boxes.
- (5). Hand launching of aircraft is prohibited from the pits.
- (6). Flight operations will cease during electrical storms.

#### 5. Guests:

- A. All guests must have a current membership in a nationally recognized model aircraft association in order to fly.
- B. Guests may fly at the field only with the approval of a member in good standing and only as long as a sponsoring member *remains at the field*. Guests will not fly unattended.



- C. A local guest will be allowed to fly at the field on three (3) separate occasions and then will be asked to join the Club.
- D. An out-of-town guest may make arrangements with the Club to fly at the field while visiting the area. The Club Officers and the Safety Officer will handle each out-of-town visitor on a case-by-case basis.
- E. All guests are required to extend every courtesy to current members sharing the same flying frequency. But when there is a conflict over who shall fly, the Club member will have the first option to fly. Both the guest and the members should use common sense while sharing the flight line or using the same radio frequencies.

#### 6. RC Aircraft Utilizing "First Person View"

#### Systems (AMA Document 550):

#### A. GENERAL:

- (1). FPV flying of radio control model aircraft by AMA members is allowed only for noncommercial purposes as a hobby/recreational and/or competition activity.
- (2). All FPV flights must be conducted in accordance with AMA's current National Model Aircraft Safety Code and any additional rules specific to the flying site/location.

#### B. OPERATIONS - REQUIREMENTS - LIMITATIONS:

- (1). AMA FPV novice pilots undergoing training with an experienced AMA FPV pilot should use a buddy-box system if practicing at a low altitude (below 100 feet) or practice at a safer, higher, altitude when no buddy-box system is an option.
- (2). All FPV flights require an AMA FPV pilot to have an AMA FPV spotter next to him/her maintaining VLOS with the FPV aircraft throughout its flight.
- (3). The FPV pilot must brief the FPV spotter on the FPV spotter's duties, communications and hand-over control procedures before FPV flight.
- (4). The AMA FPV spotter must communicate with the FPV pilot to ensure the FPV aircraft remains within VLOS, warning the FPV pilot of approaching aircraft, and when avoidance techniques are necessary.
- (5). The FPV spotter may at any time during an FPV flight acquire the transmitter from the FPV pilot and assume VLOS control of the aircraft.
- (6). If the FPV pilot experiences a problem due to a loss of video link, orientation, or is unable to safely fly, he/she must abandon FPV mode and fly VLOS or pass the RC transmitter to the FPV spotter to assume VLOS control of the aircraft.
- (7). Before initial FPV flight and after any flight system changes or repairs, FPV model aircraft must be test flown by conventional VLOS to determine that flight systems are working properly.
- (8). FPV model aircraft must use frequencies approved by the FCC for both the RC system and the wireless video system. Pilots must meet applicable FCC licensing requirements if they choose to operate the RC flight control system or the wireless video system on Amateur Band frequencies.
- C. RANGE ALTITUDE WEIGHT SPEED:
  - (1). One of the requirements in Federal Law (Public Law 112-95 Sec 336 (c) (2) February 14, 2012) for model aircraft to be excluded from FAA regulations is that model aircraft be flown within VLOS of the operator.
  - (2). Model aircraft flown using FPV must remain at or below 400 feet AGL when within 3 miles of an airport as specified in the AMA Safety Code.
  - (3). Model aircraft flown FPV are limited to a weight (including fuel, batteries, and onboard FPV equipment) of 55 lbs. and a speed of 100 mph.

#### STARS Club Rules- End 16jan17

### STARS Field Protocol

#### 1. General:

- A. Civil and courteous behavior is required at the field at all times.
- B. Safety is paramount and everyone's business. Use common sense in all matters.
- C. It is strongly recommended that you do not fly alone.
- D. Learn where the First Aid station is located and inform the Field Committee if material has been issued from it.
- E. When opening or closing combination locks, *always* set the wheels to 0000.
- F. Last member out must close and lock the refrigerators, pavilion, and main gate.
- G. Cell phones are not to be used on the flight line or in the pavilion near the transmitters.

#### 2. Engine Courtesy:

- A. Long term tuning and initial break-in should be conducted away from the pits and spectators (usually at the engine break-in stand).
- B. Do not direct prop wash at other modelers, their aircraft, equipment, or bystanders behind the pit fence. Kindly inform those bystanders near the fence that you intend to start an engine before you do so.

#### 2. Flying Courtesy:

- A. Any person wishing to enter an active flying field or runway to cross same or to retrieve an aircraft, must loudly announce their intention to all fliers on the flight line.
- B. A "landing" aircraft has the right of way over an aircraft "taking-off".
- C. A "dead stick" aircraft has the right of way over all others.
- D. All take-off and landing attempts must be announced to other pilots on the flight line. Take-offs are normally announced by saying "taking off", and landings are announced by saying "landing" or coming in". Dead stick landings are announced clearly to all pilots in the pits and on the flight line by saying "dead stick".
- E. A pilot having difficulty in controlling his/her aircraft must announce to all in the pits and on the flight line that he/she is experiencing radio or mechanical problems. Pilots on the ground preparing to fly will turn off their transmitters and wait for the problem to be resolved before continuing to fly. Fliers in the air will stay clear of the aircraft in distress and will land, if possible, as long as it does not contribute to the crisis. All personnel near the pit area must be alerted to the situation.
- F. If a crash occurs on the field or in the pits, all flying will stop until the accident has been investigated and the debris has been cleared from the field.
- G. Normal flight duration is 10 minutes. Obviously, flight time may be extended if there are no other pilots waiting to fly or waiting for a particular radio channel.
- H. When you have finished flying, please return your transmitter to the impound.

#### 3. Good Earth Policy:

- A. Place recyclables in the appropriate container in the pavilion.
- B. Turn off all pavilion lights when departing the field for the night.
- C. The field does not have a trash removal service. If you carry anything to the field, carry it back out.
- D. If a pilot or guest brings a pet to the field, he/she will be responsible for supervising the animal's conduct while at the field. Please observe all appropriate Field Rules.
- E. If you smoke, please place all cigarette butts in the butt cans in the field.
- F. Do not throw cans or bottles or any other trash in the outhouse pits.
- G. DO NOT DRINK THE WELL WATER. Well water is to be used for washing only.

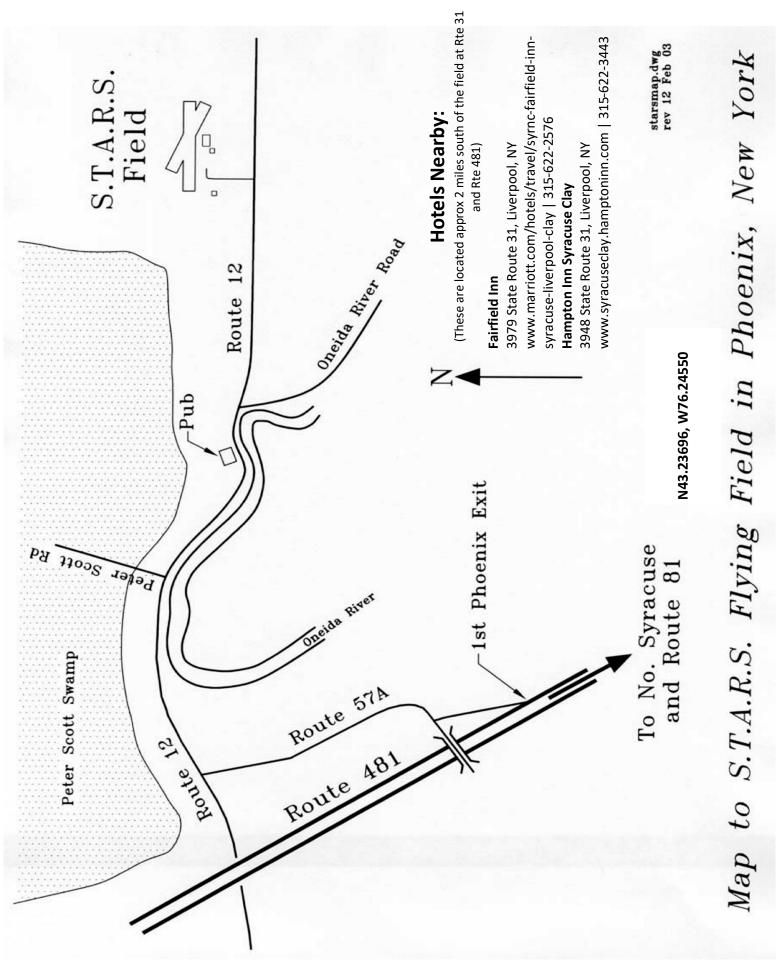
#### 4. Replacement Courtesy:

A. Where an individual's plane or property is damaged by the actions of another individual, it will be the responsibility of the two parties to resolve the situation in an appropriate manner.

#### STARS POLICY REGARDING PHOTOGRAPHY

- STARS is a membership organization organized under the laws of the State of New York.
- The STARS flying field, located in Phoenix, New York, is owned by STARS, and as such, is privately owned property.
- The purpose of this policy is to limit and restrict the reproduction of images, in any form, of the STARS property and the activities which occur thereon.
- While the STARS property is privately owned, members, guests, and the general public are welcome at the field during published field hours of operation. Members, guests and the public must adhere to all rules imposed by STARS regarding entry upon and/or the use of STARS property, including the STARS policy on photography.
- The reproduction of images of the STARS field or the activities thereon, in any form, is a privilege and not a right.
- Except as provided below, the reproduction of images of the STARS field or activities thereon in any form, including, but not limited to film and digital still photography, and video photography in either film or digital form, is strictly forbidden.
- Violation of this policy will result in immediate expulsion of the violator from the STARS premises, and may subject the violator to criminal and/or civil sanctions and penalties.
- Members in good standing of STARS shall be exempt from the above requirements so long as any images or video produced of the STARS premises or the activities thereon are for personal and non-commercial use.
- Guests and the general public may be permitted to photograph or video the STARS property and activities thereon, but only for personal and non-commercial use, and only with the prior written consent of the Club's executive board.







# **Membership Application Form**

Date:	úz.	
Membership:	[ ] Open (\$ <mark>160</mark> share+\$ <mark>60</mark> dues) [ ] Associate (\$75.00) [ ] Park Pilot - Associate (\$75.00	[ ] Extra Family member (\$30.00) [ ] Youth (< AMA age 19 - \$0.00) ) [ ] Park Pilot - Youth (< AMA age 19 - \$0.00)
Name:		
Address:		
	r):	22.
AMA:	DOB:	
STARS Member(	s) Contacted:	
Primary Interests	s (Sport, Scale, Pattern, Fun Fly, etc.	):
Email Address (f	for newsletter and notices):	
Emergency Cont	tact Name:	Phone:
STARS. Ple		dodel Aeronautics (AMA) in order to join the en this application or include a photocopy of the

"I have read and agree to abide by the STARS Field Safety Rules." (on back)

Submit this form to a Club Officer